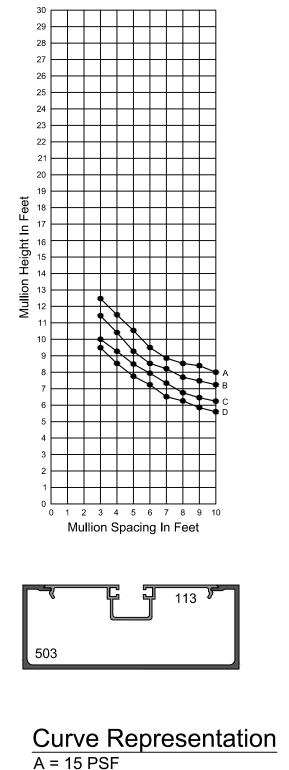
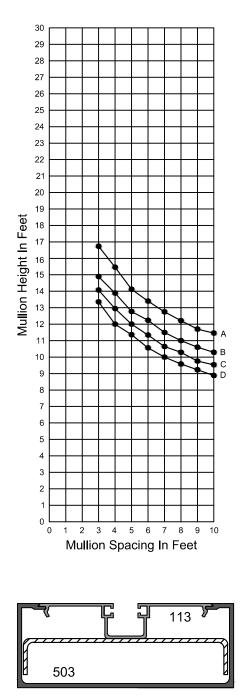


#### 1 $\frac{3}{4}$ " x 4 $\frac{1}{2}$ " x $\frac{1}{4}$ " CENTER GLAZED SYSTEM

### Wind Load Charts



A = 15 PSF B = 20 PSF C = 25 PSF D = 30 PSF

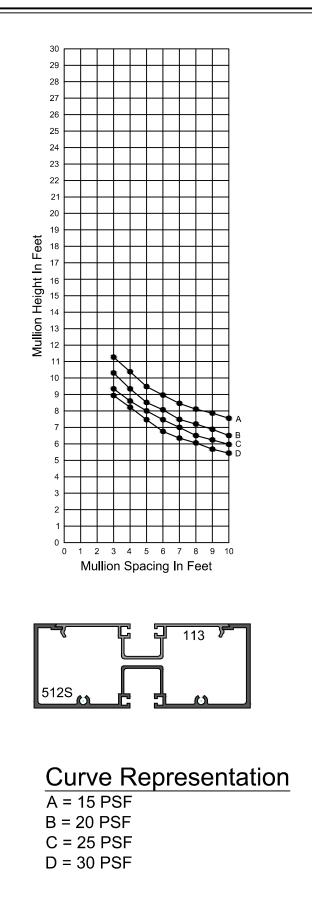


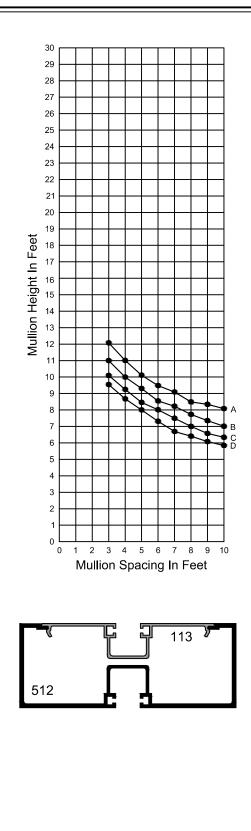
With 12 GA. Steel Stiffener



#### 1 $\frac{3}{4}$ " x 4 $\frac{1}{2}$ " x $\frac{1}{4}$ " CENTER GLAZED SYSTEM

### Wind Load Charts

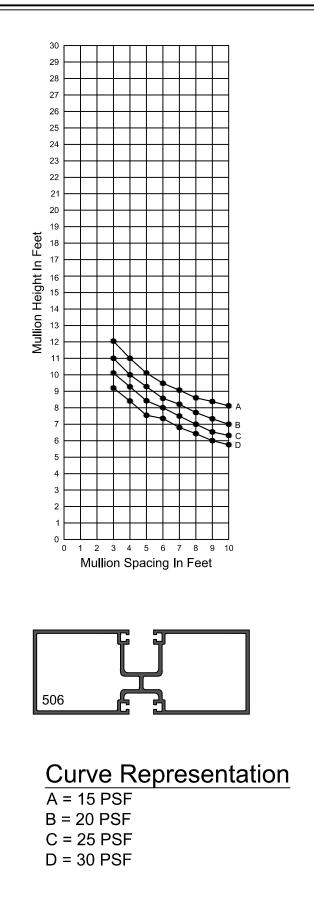


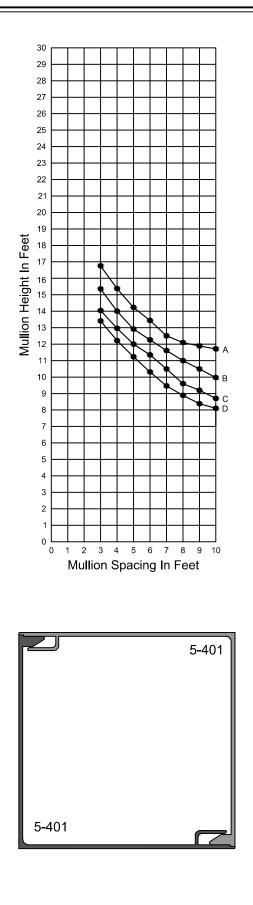




#### 1 $\frac{3}{4}$ " x 4 $\frac{1}{2}$ " x $\frac{1}{4}$ " CENTER GLAZED SYSTEM

### Wind Load Charts







1  $\frac{3}{4}$ " x 4  $\frac{1}{2}$ " x  $\frac{1}{4}$ " CENTER GLAZED SYSTEM

#### Wind Load Charts

